

PHYSICOCHEMICAL ANALYSIS OF READY-TO-EAT COMMERCIAL FUFU SOLD IN BENIN CITY NIGERIA



J. E.Inetianbor^{1*}, D. I.Agwaranze¹andL.²Evbuomwan

¹Department of Microbiology, Federal University Wukari, PMB 1020, Taraba State, Nigeria ²Department of Microbiology, University of Benin, Benin City, Nigeria Corresponding author: inetianbor@fuwukari.edu.ng

Received: July 17, 2017 Accepted: October 09, 2017

Abstract:	Physiochemical analysis of ready-to-eat commercial fufu sold in Benin City, Nigeria was carried out. Samples of
	ready-to-eat <i>fufu</i> were purchased from the five different markets (Uselu, Oba, Aduwawa, New Benin and Santana).
	The samples were immediately taken to the laboratory for physiochemical analyses. Results shows pH range from
	4.00 ± 0.00 (Oba market) to 4.04 ± 0.01 (New Benin market), titratable acidity from 0.39 ± 0.01 (Uselu market) to
	0.41 ± 0.02 (Aduwawa market), percentage ash from 1.53 ± 0.02 (Santana market) to 1.61 ± 0.01 (New Benin
	market), percentage moisture from 6.25 ± 0.01 (Aduwawa market) to 6.28 ± 0.01 (Oba market), percentage crude
	fibre from 0.95 \pm 0.01 (Santana market) to 1.03 \pm 0.02 (Uselu market), percentage protein from 1.59 \pm 0.01
	(Santana market) to 1.63 ± 0.01 (Oba market), percentage carbohydrate from 84.10 ± 0.01 (New Benin market) to
	85.19 ± 0.02 (Santana market) and percentage cyanide from 1.08 ± 0.01 (Uselu market) to 1.11 ± 0.01 (New Benin
	market). There was a significant difference ($P < 0.05$) in all the physicochemical parameters analyzed among the
	different markets. Good personal hygiene and sanitation from the handlers of <i>fufu</i> , raising the temperature of <i>fufu</i>
	prior to consumption and close monitoring of the production processes as well as the fortification of <i>fufu</i> with
	essential nutrients should be encouraged.
Keywords:	Analysis, fermentation, fufu, physicochemical parameters

Introduction

Cassava (*Manihotesculenta*Crantz) is the staple root crop of over 800 million people in the humid tropics and ranks sixth in terms of overall global crop production (Nassar*et al.*, 2007; Han *et al.*, 2001). It is a perennial woody shrub with an edible root, which grows in tropical and sub-tropical areas of the world (Burrell, 2003). Cassava is one of the most important food crops in the tropics that serve as a food security and income generation crop for many millions of people in the developing world (Scott *et al.*, 2002). It is one of the most important food staples in the tropics, where it is the fourth most important source of energy (Hillocks *et al.*, 2002). Worldwide, it is the sixth most important source of calories in the human diet (El-Sharkawy, 2004) and the third most important in the tropics after rice and maize (Prakash, 2006). The main cassava food products of considerable domestic

importance in Nigeria are garri in the south, lafun in the west and fufu in the east (Olopadeet al., 2014). Fufu is an acidfermented cassava product produced through submerged fermentation of peeled cassava roots in water and consumed in Nigeria, West African countries and other parts of the world. The principal parts of the mature cassava plant expressed as a percentage of the whole plant are 6% leaves; 44 % stems and 50% storage roots. The roots and leaves of the plant are the two most nutritionally valuable parts that serves as food source. The cassava storage root is essentially a carbohydrate source. Its composition shows 60-65% moisture, 20-31% carbohydrate, 0.2-0.6% ether extracts, 1-2% crude protein and a comparatively low content of vitamins and minerals. The root carbohydrate is made up of 64-72% starch. However, the roots are rich in calcium and vitamin C and contain other significant nutritionally quantities such as thiamine, riboflavin and nicotinic acid that are lost during processing (Nwekeet al., 2002). During the fermentation of fufu, lactic acid bacteria, yeast and other bacteria contribute significantly to starch breakdown, acidification, detoxification and flavour development and enhancement (Oyewole 1991). Among the fermented products of cassava, fufu is one of the favourite consumed in many parts of West Africa countries (Uyohet al., 2009). This is produced by steeping in water peeled cassava cubes for 24 - 72 h. The fermented cassava is sieved to remove the fibers and allow to sediment. After sedimentation, the water is decanted and the sediment is dried,

milled and the *fufu* flour is obtained (Sanniet al., 2007; Tomlinset al., 2007).

A major limitation is the toxicity of the cassava roots, cvanogenic glycosides linamarin and lotaustralin which are produced in the process and needs to be detoxified (Nweke and Bokanga, 1994). In Africa, improperly processed cassava is a major problem and it is associated with a number of cyanide-related health diseases, particularly among people who are already malnourished and this is also made worse by the high level of poverty in the continent (Maziya-Dixon et al., 2007). The cyanogenic glycosides begin to break down upon harvest into hydrocyanic acid, acetone and glucose by the action of the enzyme linamarase and the presence of hydrocyanic acid is easily recognized by a bitter taste (Nweke and Bokanga, 1994). Hydrolysis of the glycoside by enzyme can be accelerated by soaking the roots in water, by crushing, cutting or heating. The magnitude of cyanogen varies greatly among different plant species. Cassava contains cyanogenicglucosides in the form of linamarin (95%) and, to a lesser extent, lotaustralin (5%) (Nwekeet al., 2002; Blagbroughet al., 2010; Montagnacet al., 2009). The amount of cyanogenicglucosides varies with the part of the plant, its age, variety, and environmental conditions as soil moisture and temperature (Oluwoleet al., 2007). Giraud et al. (2002) demonstrated the ability of certain strains of lactic acid bacteria (LAB) to break down cassava linamarin that would lead to the production of a standardized and non-toxic foodstuff. Other studies also confirmed that detoxification of cassava gave the best results when a starter culture consisting of Lactobacillus plantarumwas used (Holzapfel, 2002). The possibility of chronic toxicity is associated with the habitual consumption of large quantities of cassava products or with consumption of insufficiently processed cassava when the diet is deficient in protein (Nwekeet al., 2002; Blagbroughet al., 2010). Fufu is produced, sold and eaten in Nigeria and West African countries without any formal regulations or certification and this necessitate need for physiochemical studies in order to ascertain the physiochemical and nutritional attributes of the *fufu*.

The study was aimed at evaluating the physiochemical qualities of the commercially available ready-to-eat fermented *fufu* sold in Benin City, Nigeria.



Material and Methods

Study area

This research work was carried out in Benin City, Edo State, Nigeria. Benin City is located on latitude 6.34° N, longitude 5.63° E and 80 m elevation above the sea level.

Collection of sample

Fifty (50) samples (Ten from each market) of ready-to-eat *fufu* were purchased from different five markets (Uselu, Oba, Aduwawa, New Benin and Santana) at different locations (area) in Benin City. They were placed into sterile polythene bags and were taken to the Laboratory within an hour for analysis.

Physiochemical analysis

The *fufu* samples were analyzed for pH, titratable acidity, percentage moisture content, percentage ash contents, percentage protein content, percentage carbohydrate content and percentage cyanide content in triplicate in each of the sample collected at the different market.

Determination of pH

The pH of the samples was determined following the method described by Ogiehor and Ikenebomeh (2005). Ten grams of each sample were homogenized in 10 ml of distilled water and the pH of the suspension determined using a reference glass electrode using a HANNA pH meter (HANNA Instruments, model HI96107, Italy).

Determination of titratable acidity

Exactly10 g of the sample was homogenized in 200 mL of distilled water and was filtered using Whatman filter paper. 80 mL of filtrate was titrated with 0.1MNaOH using 1% phenolphthalein as indicator (Obilie*et al.*, 2004).

Determination of cyanide content

Hydrogen cyanide content was determined according to the procedure Oghenechavwuko*et al.* (2013) on the *fufus*amples. Ten grams of the ground sample was put into a Kjeldahl flask, approximately 200 ml of distilled water was added and allowed to stand for 2 - 4 h. It was then steam distilled and about 150 – 160 ml of distillate was collected over 2.5% NaOH solution. Thereafter 8 ml of NH₄OH and 2 ml of 5% KI were added to 100 ml of the distillate. Finally, the distillate was titrated against 0.02NAgNO₃. Endpoint was faint but permanent turbidity was easily recognized against a black background. HCN content was calculated using the equations below:

HCN (mg) =

 $\frac{ml \ titrates (sample - blank}{ml \ titrate \ of \ blank} \ x \ 20 \ x \ \frac{normality \ of \ AgNO_3}{0.02}$

%HCN = $\frac{HCN (mg)x 100\%}{mg sample}$

Determination of moisture content

2 g of *fufu* was weighed into a pre-weighted flat dish as (W1) and dried at an oven temperature of 105° C for 3 h as W2. The crucible with the sample was then placed in a well-ventilated oven (Fisher Scientific Co. USA, model 65SF) maintained at 105° C for 16 - 18 h. The process was repeated until constant weight was obtained W3 (AOAC, 1990). The percentage moisture was calculated from the equation below. Moisture content (%) = $\frac{W^2-W^3}{2} \times \frac{100}{2}$

Wolsture content (%)
$$-\frac{1}{W^2-W^1} \times \frac{1}{1}$$

Where: W1 = weight of sample before drying.W2 = weight of sample + crucible before drying.W3 = weight of sample + crucible after drying.

Determination of ash content

The crucible dish was cleaned, dried ignited, cooled and weighed as W1. Two grams of fufu was weighed accurately and directly in the dish as W2. The crucible dish was then

placed on a hot plate inside the fume cupboard to char the organic matter, while the remaining residue (inorganic matter) was later transferred into the muffle furnace, (Fisher Scientific Isotemp Muffle by Fisher Scientist Co. USA, model 186A) maintained at 600^oC for 6 h to completely ash the sample as W3 (AOAC, 1990). The crucible dishes were then transferred into a desiccator to cool and they were weighed thereafter. The percentage ash content was calculated as follows: W^{3-W1} 100

% Ash content
$$=\frac{W_3 - W_1}{W_2 - W_1} \times \frac{100}{1}$$

Where:W1 = weight of sample

W2 = weight of crucible + sample before ash formation. W3 = weight of crucible + sample after ash formation

Determination of crude fibre

Two grams of the sample and a gram of asbestos were put into 200 ml of 1.25% of H_2SO_4 and boiled for 30 min. The solution and content were then poured into Buchner funnel equipped with muslin cloth and secured with elastic band. This was allowed to filter and residue was then put into 200 ml boiled NaOH and boiling was continued for 30 min, and it was then transferred to the Buchner funnel and filtered. It was then washed twice with alcohol, and the material obtained was then put in a clean dry crucible and dried in an oven to a constant weight. The dried crucible was removed, cooled and weighed. Then, difference of weight (i.e. loss in ignition) was recorded and expressed as percentage of crude fibre according to Nwokekeet al. (2013)

% Crude fibre = $\frac{W_1 - W_2}{W_3} \times \frac{100}{1}$

Where: W1 = weight of sample before incineration W2 = weight of sample after incineration W3= weight of original sample

Determination of protein content

The protein content of each sample was determined using the Kjeldahl Nitrogen method described by AOAC (1990). A 0.5 g of each sample was carefully weighed into the kjeldahl digestion tubes to ensure that all materials get to the bottom of the tubes. One (1) tablet of kjeldahl catalyst and 10 ml of concentrated H₂SO₄were added before setting in the appropriate hole of the digestion block heaters in a fume cupboard for 4 h. The digest was then cooled and carefully transferred into 100 ml volumetric flask thoroughly rinsing the digestion tube with distilled water. 5 ml portion of the digest was then pipette into the distillation apparatus and 5 ml of 40% (w/v) NaOH was added. The mixture was steam distilled for 2 min into 500 ml conical flask containing 10 ml of 2% Boric acid with mixed indicator solution and placed at the receiving top of the condenser. The solution was then titrated against 0.01NHCl in a 50 ml burette.

%Nitrogen =

Titre value x Molarity of HCl used x Atomic mass of Nitrogen x Volume of flask containing the digest Weight of sample digested in Mg x Volume of digest for steam distillation X 100

% Crude protein = % Nitrogen x 6.25

Determination of carbohydrate content

The Percentage carbohydrate content was determined according to the method described by AOAC(1990). The percentage (%) carbohydrate = 100 - (% moisture + % ash + % crude fibre + % protein + % cyanide).

Statistical analysis

The whole experiment was replicated three times and data obtained were analyzed using ANOVA. These analyses were carried out using Statistical Package for Social Sciences (SPSS) Package Version 20. One Way Analysis of Variance (ANOVA) was used to analyze the physiochemical parameters and differences in mean was established using



Duncan multiple range test at 5% level of significance (Ogbeibu, 2005)

Results and Discussion

The result of the physiochemical parameters analyzed is showed in Figs. 1 - 8. There was a significant difference (P < 0.05) in all the physiochemical parameters (pH, titrable acidity, percentage moisture, percentage ash, percentage crude fibre, percentage protein, percentage carbohydrate and cyanide) of the *fufu* samples analysed among the different markets in Benin City. This could be due to the fact that the samples were obtained from the same region or area where similar fermentation methods are used in the preparation or processing of fufu. In Fig. 1, the pH of fufu ranged from 4.00 \pm 0.01 (Oba and Santana markets) to 4.04 \pm 0.01 (New Benin market). This is in agreement with Adebayo-Oyetoroet al. (2013) on the microbiological safety assessment of fermented cassava flour "Lafun" available in Ogun and Ovo States of Nigeria. All the *fufu* samples had acidic pH and this is in line with the report of Adewole (2005), Achi and Akoma (2006) which stated that the pH value of fermented cassava (fufu) falls within the pH range of (3.65-5.12).

Despite the unhygienic wet-milling and wet-sieving processes involved in the traditional preparation of both *fufu*, the low pH of the fermented products would make them safe for consumption against microorganisms that cannot strive at this pH range. Also the acidic fermentation and lactic acid metabolites are responsible for inactivation of Enterobacteriaceae including toxin-producing and food borne infectious pathogens (Ana et al., 2006; Byaruhangaet al., 1999; Kunene et al., 1999). This results in an improvement in the organoleptic (aroma, flavor, texture, safety and shelf life) of the food.

The titratable acidity of *fufu* in Fig. 2, ranged from 0.39 ± 0.01 (Uselu and New Benin markets) to 0.41 ± 0.01 (Aduwawa market). The close range in titratable acidity could be due to the similar microorganism isolated from the *fufu*. The percentage ash content (Fig. 3) ranged from 1.53 ± 0.01 (Santana market) to 1.61 ± 0.01 (New Benin market). The low ash contents could be as a result of the of the length of fermentation and this is supported by the report by Uzomah*et al.* (2001) on the assessment on fermented garri in Southern Nigeria.

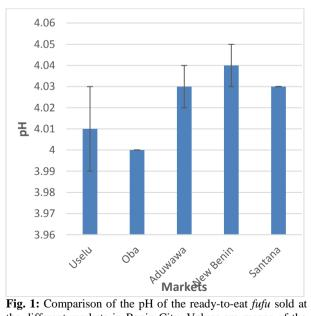


Fig. 1: Comparison of the pH of the ready-to-eat *fufu* sold at the different markets in Benin City. Values are means of the individual pH of the samples at the different market at P = 0.05.

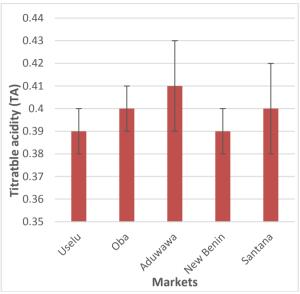


Fig. 2: Comparison of the titratable acidity (TA) of the readyto-eat *fufu* sold at the different markets in Benin City. Values are means of the individual TA of the samples at the different market at P = 0.05.

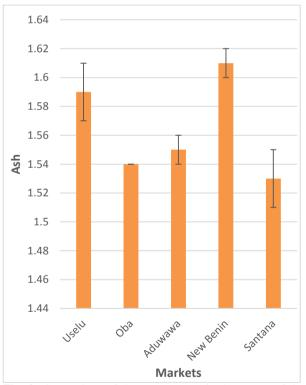


Fig. 3: Comparison of the percentage of ash content of the ready-to-eat *fufu* sold at the different markets in Benin City. Values are means of the individual ash contents of the samples at the different market at P = 0.05.



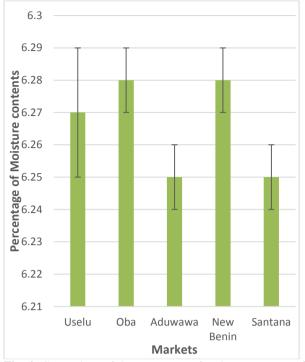


Fig. 4: Comparison of the percentage of moisture contents of the ready-to-eat *fufu* sold at the different markets in Benin City. Values are means of the individual moisture contents of the samples at the different market at P = 0.05.

In Fig. 4, the percentage moisture ranged from 6.25 \pm 0.01 (Aduwawa market) to 6.28 ± 0.01 (New Benin and Oba market). The high percentage moisture content could be as a result of the method of fermentation (submerged) which involves high level of water. The percentage crude fibre (Fig. 5) of *fufu* ranged from 0.95 \pm 0.01(Santana market) to 1.03 \pm 0.01 (Uselu). The percentage crude fibre content of fufu samples were low and this is however within the nutritional maximum level of 3.0% recommended (Makanjuolaet al., 2012). The percentage protein contents (Fig. 6) of the fufu ranged from 1.59 \pm 0.01 (Santana market) to 1.63 \pm 0.01 (Oba market). The low protein level in the *fufu* could be attributed to the general low protein in cassava fermented foods. There is therefore need to fortify *fufu* and other cassava derivatives so as to enhance the nutritional quality. The percentage carbohydrate contents (Fig. 7) of *fufu* ranged from 84.10 \pm 0.01 (New Benin market) to 85.19 ± 0.01 (Santana market). The high energy (carbohydrate content) obtained from the fufuis in agreement with the reported of Agu and Aluyah (2004).

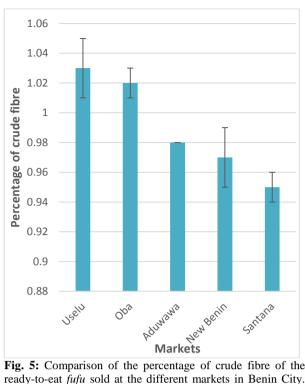


Fig. 5: Comparison of the percentage of crude fibre of the ready-to-eat *fufu* sold at the different markets in Benin City. Values are means of the individual crude fibre of the samples at the different market at P = 0.05.

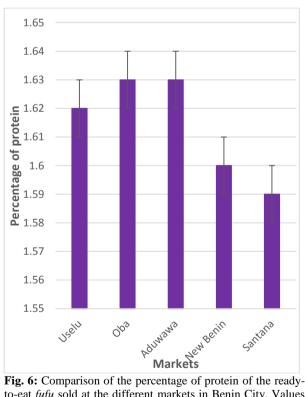


Fig. 6: Comparison of the percentage of protein of the readyto-eat *fufu* sold at the different markets in Benin City. Values are means of the individual protein of the samples at the different market at P = 0.05.



Evaluation of Physiochemical Qualities of Fermented Fufu Sold in Benin City

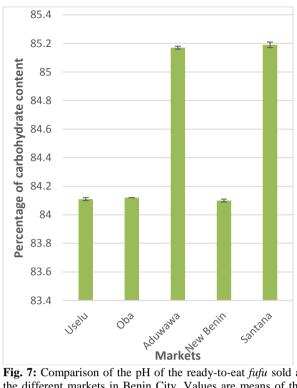


Fig. 7: Comparison of the pH of the ready-to-eat *fufu* sold at the different markets in Benin City. Values are means of the individual pH of the samples at the different market at P = 0.05.

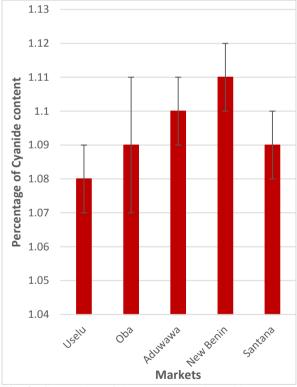


Fig. 8: Comparison of the percentage of cyanide content of the ready-to-eat *fufu* sold at the different markets in Benin City. Values are means of the individual cyanide content of the samples at the different market at P = 0.05.

In Fig. 8, the percentage cyanide of the *fufu* ranged from 1.08 \pm 0.01 (Uselu market) to 1.11 \pm 0.01 (New Benin market). Cassava is one of the very few tropical crops where cyanide content has not restricted its use as an important staple food for human consumption. This is because a variety of

processing technique have been developed in different parts of the world to make *fufu* more palatable (Awekeet al., 2012). The degree of reduction of cyanide in the final product varies greatly with the type of processing techniques used (Nhassicoet al., 2008; Cardoso et al., 2005). The plant has long history of cultivation and consumption in other parts of the world and different processing methods had been developed to neutralize the toxin (cyanide). Processing methods such as washing, boiling, drying, length of fermentation and fermentation with cereals help to reduce cyanide in cassava (Awekeet al., 2012). Solar drying and long fermentation with constant changing of fermentation water were found to be the best methods in removing cyanide content and detoxifying cassava based foods (Awekeet al., 2012).

Conclusion

The results from this research showed that *fufu* which is a fermented product, has several physiochemical parameters which enhances its quality. The nutritional quality of *fufu* can be improve upon by fortifying the food with essential nutrients and amino acids and. This study has therefore given an insight into some of the physicochemical parameters of the commercially available ready-to-eat *fufu* sold Benin City, Nigeria.

Conflict of Interest

The authors declare that there is no conflict of interest.

References

- Achi O &Akomas N2006.Comparative assessmentof fermentation techniques in the processing of *fufu*, a traditional fermented cassava product.*Pak.J.Nutr.*, 5(3): 224-229.
- Adebayo-Oyetoro AO, Eyewool O B, Obadina AO &Omemu MA 2013.Microbiological Safety Assessment of Fermented Cassava Flour "*Lafun*" Available in Ogun and Oyo States of Nigeria.*Int. J. Food Sci.*, 1-5.
- AdewoleOO 2005. Evaluation of Microbiological safety and quality of fermented cassava fufu. M.sc thesis submitted to the Department of Food Science and Technology, University of Agriculture, Abeokuta, Nigeria. 78p.
- Agu HO &Aluyah O 2004.Production and chemical analysis of weaning food from maize, soyabean and fluted pumpkin seed flour.*Nigerian Food Journal*, 22: 171-177.
- AOAC 1990.Official Methods of Analysis.Association of Official Analytical Chemists, 14th edition, Washington DC, USA, pp. 12-18.
- Ana ATC, Rosinea AP, Hilario CM & Celia AM 2006. Inhibition of *Listeria monocytogenes*by lactic acid bacteria isolated from Italian Salami. *Food Microbiology*, 23(3): 213-219.
- Aweke K, Beka T, Asrat W, Adamu B, Birhanu W &Aynalem L 2012. Detoxification and consumption of cassava based foods in south west Ethiopia. *Pak. J. Nutr.*, 11(3): 237-242
- BlagbroughIS, BayoumiSAL, Rowan MG and Beeching JR2010. Cassava: An appraisal of its phytochemistry and its biotechnological prospects. *Phytochemistry*, 71(17-18): 1940-1951.
- Burrell MM 2003. Starch the need for improved quality or quantity and overview. *Journal of Experimental Botany*, 218: 4574-4762.
- ByaruhangaYB, Bester, BH and Watson TG 1999 Growth and Survival of *Bacillus cereus* in *Mageu*, a Sour Maize Beverage. World J. Microbio. &Biotech., 15(3): 329-333.
- Cardoso AR, Mirione E, Ernesto M, Massaza F, Cliff J, Haque, MR and Bradbury, HJ 2005. Processing of cassava roots to remove cyanogens: Short communication. J.Food

714

Composition & Anal., 18: 451-460.

- El-Sharkawy MA 2004.Cassava biology and physiology.P. Mol. Biol. 56(4): 481-501.
- Giraud EA, Brauman S, Gosselin L and Raimbault M 2002.*A* Latic Acid Bacterium with potential application in cassava fermentation: Cassava Flour and Starch. In Progress in Research and Development.Chapter 24.Dufour D, O'Brien GM and Best R (eds). CIAT Publication, Colombia, pp. 210-220.
- Han YH, Gomez-Vasquez R, Reilly K, Li HY, Tohme J, Cooper RM and Beeching JR 2001. Hydroxyproline-rich glycoproteins expressed during stress responses in cassava. *Euphytica*, 120: 59–70.
- Hillocks RJ 2002.*Cassava in Africa: Cassava Biology,* production and utilization. In: Hillocks RJ, Thresh JM and Bellotti AC (Eds). CABI Publishing, New York. 385p.
- HolzapfelWH 2002. Appropriate starter culture technologies for small-scale fermentation in developing countries. *Int. J. Food Microbio.*,75: 197-212.
- Kunene NF, Hastings JW and Von Holy A 1999. Bacterial populations associated with a sorghum-based weaning cereal. *Int. J. Food Microbio.*, 49(1-2): 75-83.
- Makanjuola OM, Akinwale SO, John OM and Samuel OA 2012.Comparative study on quality attributes of garri obtained from some processing centres in South West, Nigeria. Advance J. Food Sci. &Techn., 4(3): 135-140.
- Maziya-Dixon B, Dixon AGO and AdebowaleARA 2007.Targeting different end uses ofcassava: Genotypic variations for cyanogenic potentials and pasting properties.*Int. J. Food Sci. &Techn.*, 42(8): 969-976.
- Montagnac JA, Davis CR & Tanumihardjo SA 2009.Processing techniques to reduce toxicity and antinutrients of cassava for use as a Staple Food-Comprehensive Reviews.*Food Sci. &Techn.*, 8(1): 17-27.
- Nassar N, Vizzotto CS, Schwartz CA and Pires OR 2007. Cassava diversity in Brazil: the case of carotenoid-rich landraces. *Genetic & Molecular Resource*, 6(1): 116-121.
- Nhassico D, Muquingue H, Cliff J, Cumbana A & Bradbury JH2008. Review rising African cassava production, diseases due to high cyanide intake and control measures. *J. Sci. Food Agri.*, 88: 2043-2049.
- Nweke F &Bokanga M 1994.Importance of cassava processing for production in Sub-Saharan Africa.*ActaHorticulturae*, 375: 401-412.
- Nweke F, Spencer D & Lynam J 2002. The Cassava transformation: Africa's Best-Kept Secret. Michigan State University Press, East Lansing, USA, 273pp.
- Nwokeke B, Adedokun I and Osuji C 2013.Effect of blending on the proximate, pasting and sensory attributes of cassava-african yam bean *fufu* flour.*Int. J. Scientific & Res. Publica.*, 3(8): 1-7.
- ObilieEM, Tano-Debrah K &Amoa-AwuaWK 2004.Souring and breakdown of cyanogenicglucoside during the processing of

cassava into akyeke.Int. J. Food Microbio., 93: 115-121.

- Ogbeibu AE 2005. Biostatistics. A practical approach to research and data handling. Mindex publisher, Benin City, Nigeria, 264pp.
- OghenechavwukoUE, Saka GO, Adekunbi TK, Taiwo AC 2013. Effect of processing on the physicochemical properties and yield of garri from dried chips.*J. Food Processing Techn.*, 4(8): 255-261.
- Ogiehor IS &IkenebomehMJ 2005. Extension of shelf of garri by hygienic handling and sodium benzoate treatment. *African Journal of Biotechnology* 4(7): 744-748.
- OlopadeBK, Oranusi S, Ajala R &OlorunsolaSJ 2014. Microbiological quality of fermented Cassava (Garri) sold in Ota Ogun State Nigeria. Int. J. Current Microbio.& Appl. Sci., 3(3): 888-895.
- OluwoleOSA, Onabolu AO, Mtunda K & Mlingi N 2007.Characterization of cassava (*Manihotesculenta*Crantz) varieties in Nigeria and Tanzania, and farmers' perception of toxicity of cassava.J. Food Composition & Anal., 20(7): 559-567.
- Oyewole OB 1991. Fermentation of cassava for Lafun production. *Food Laboratory News* 17 (2): 29-31.
- Prakash A 2006. Cassava: International market profile. Background paper for the competitive commercial agriculture in Sub–Saharan Africa (CCAA) Rome, Italy: Food and Agriculture Organization of the United Nations.
- Sanni LO, Adebowale AA, Filani TA, Oyewole OB & Westby A 2007.Quality of flash and rotary dryer dried *fufu* flour. J. Food Agric. &Envt.,4(3/4): 74-78.
- Scott GJ, Rosegrant MW &Ringler MW 2002.Roots and Tubers for the 21st Century: Trends, Projections & policy Options. Food, Agriculture and the Environment. Discussion Paper 31, International Food Policy Research institute.
- Tomlins K, Sanni L, Oyewole O, Dipeolu A, Ayinde D, Adebay K & Westby A 2007. Consumer acceptability and sensory evaluation of a fermented cassava product (Nigerian *fufu*).J. Sci. Food & Agric., 87(10): 1949-1956.
- Uyoh E, Ntui V &Udoma N 2009.Effect of local cassava fermentation methods on some physicochemical and sensory properties of *fufu.Pak. J. Nutr.*, 8(8): 1123-1125.
- Uzomah A, UbaonuCN&Aniche K 2001. Assessment of the characteristics qualities of garri produced in the southern states of Nigeria and the compliance with the garri regulations. *Nigerian Food Journal*, 19: 70-75.

